

Cisco WAP125 Wireless-AC Dual Band Desktop Access Point with PoE

Faster Wi-Fi, Secure Connectivity, Do-It-Yourself Installation.

Highlights

- Provides cost-effective 802.11ac/n connectivity for 2.4-GHz and 5-GHz clients with speeds up to 867 Mbps
- Gigabit Ethernet LAN interface with Power over Ethernet (PoE) enables flexible installation
- A captive portal provides highly secure guest access with customized roles and rights
- · Works right out of the box with easy installation and a simple web-based configuration wizard
- Supported by the new Cisco[®] FindIT Network Management platform for easy management and control
- · Provides peace of mind with a limited lifetime hardware warranty

Product overview

In today's dynamic business environment, employees are becoming more mobile and collaborative than ever. To stay productive, they need dependable, business-class access to network applications throughout the office. The Cisco WAP125 Wireless-AC Dual Band Desktop Access Point with PoE provide a simple, cost-effective way to extend secure, high-performance mobile networking to your employees and guests, so they can stay connected anywhere in the office. This flexible solution lets you connect dozens of employees, and can scale to accommodate additional users and changing business needs.

The WAP125 access point uses concurrent dual-band radios for improved coverage on mobile devices. A Gigabit Ethernet LAN interface with PoE supports flexible installation and can reduce cabling and wiring costs. Intelligent Quality-of-Service (QoS) features let you prioritize bandwidth-sensitive traffic for Voice over IP (VoIP) and video applications.

To provide highly secure guest access to visitors and other users, the WAP125 access point supports a captive portal with multiple authentication options and the ability to configure rights, roles, and bandwidth. A customized guest login page lets you present a welcome message and access details, and reinforces your brand with company logos.

The WAP125 access point is easy to set up and use, with intuitive wizard-based configuration to get you up and running in minutes. An attractive, compact design with integrated stand allows the access point to be placed on a desk or other flat surface.

To enhance reliability and safeguard sensitive business information, the WAP125 access point supports both Wi-Fi Protected Access (WPA) Personal and Enterprise, encoding all your wireless transmissions with powerful encryption. In addition, 802.1X RADIUS authentication helps keep unauthorized users out.

The WAP125 access point offers a captive portal for guest access, allowing you to control Internet access for guests and give your customers a better experience.

Figure 1 shows a typical wireless access point configuration. Figures 2 and 3 show the product's front and back panels, respectively.

Figure 1. Typical wireless access point configuration

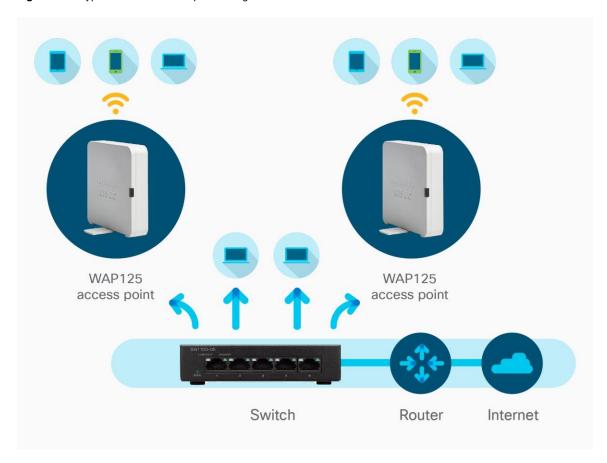


Figure 2. Front panel



Figure 3. Back panel



Features

- The single radio supports both 5 GHz and 2.4 GHz, with speeds up to 867 Mbps for increased capacity and coverage
- The Gigabit Ethernet LAN interface can enable a high-speed uplink to the wired network
- Robust security, including WPA2, 802.1X with RADIUS secure authentication, and rogue access point detection, helps protect sensitive business information
- A captive portal supports secure, customized guest access with multiple rights and roles
- Simple installation and an intuitive web-based configuration wizard enable fast, simple deployment and setup in minutes
- · Support for PoE makes installation easy without expensive additional wiring
- Sleek design with multiple internal antennas and integrated stand
- Intelligent QoS prioritizes network traffic to help keep critical network applications running at top performance
- Workgroup Bridge mode lets you expand your network by wirelessly connecting to a second Ethernet network
- Support for IPv6 lets you deploy future networking applications and operating systems without costly upgrades
- · Support for Cisco FindIT Network Management platform offers easy management and control
- · Limited lifetime hardware warranty provides peace of mind

Specifications

Table 1 lists the specifications, package contents, and minimum requirements for the WAP125 access point. Table 2 lists the access point's RF performance.

 Table 1.
 Specifications

Cabling type Cate Antennas Inte Led indicators 1 m Operating system Linu Physical Interfaces Ports 10/1 Power supply Exte Buttons Res	/100/1000 Ethernet, with support for 802.3af /at PoE, power port for AC adapter (included) ternal 12V/1A DC power jack (Energy Star 2.0 compliant with Efficiency Level 6) and 802.3af/at PoE set button, power on/off push button ot for Kensington lock	
Antennas Inte Led indicators 1 m Operating system Linu Physical Interfaces Ports 10/1 Power supply Exte Buttons Res Lock slot Slot LEDs 1 LE	ernal antennas optimized for installation on desktop multifunction LED mux /100/1000 Ethernet, with support for 802.3af /at PoE, power port for AC adapter (included) ternal 12V/1A DC power jack (Energy Star 2.0 compliant with Efficiency Level 6) and 802.3af/at PoE eset button, power on/off push button of for Kensington lock	
Led indicators 1 m Operating system Linu Physical Interfaces Ports 10/1 Power supply Exter Buttons Res Lock slot Slot LEDs 1 LE	nultifunction LED hux //100/1000 Ethernet, with support for 802.3af /at PoE, power port for AC adapter (included) ternal 12V/1A DC power jack (Energy Star 2.0 compliant with Efficiency Level 6) and 802.3af/at PoE uset button, power on/off push button of for Kensington lock	
Operating system Physical Interfaces Ports Power supply Buttons Lock slot LEDs Linu 10/1 20/1	/100/1000 Ethernet, with support for 802.3af /at PoE, power port for AC adapter (included) ternal 12V/1A DC power jack (Energy Star 2.0 compliant with Efficiency Level 6) and 802.3af/at PoE eset button, power on/off push button of for Kensington lock	
Physical Interfaces Ports 10/1 Power supply External Ex	/100/1000 Ethernet, with support for 802.3af /at PoE, power port for AC adapter (included) ternal 12V/1A DC power jack (Energy Star 2.0 compliant with Efficiency Level 6) and 802.3af/at PoE set button, power on/off push button ot for Kensington lock	
Ports 10/1 Power supply Exte Buttons Res Lock slot Slot LEDs 1 LE	ternal 12V/1A DC power jack (Energy Star 2.0 compliant with Efficiency Level 6) and 802.3af/at PoE set button, power on/off push button ot for Kensington lock	
Power supply External	ternal 12V/1A DC power jack (Energy Star 2.0 compliant with Efficiency Level 6) and 802.3af/at PoE set button, power on/off push button ot for Kensington lock	
Buttons Res Lock slot Slot LEDs 1 LE	eset button, power on/off push button of for Kensington lock	
Lock slot Slot LEDs 1 LE	ot for Kensington lock	
LEDs 1 LE	-	
	ED	
Physical Specifications		
Physical dimensions (W x D x H) 4.85	35 x 4.85 x 1.25 in. (123 x 123 x 31 mm)	
Weight 0.67	67 lb (303 g)	
Network Capabilities		
VLAN support Yes	Yes	
Number of VLANs 1 m	1 management VLAN plus 8 VLANs for SSIDs	
802.1X supplicant Yes	Yes	
SSID-to-VLAN mapping Yes	Yes	
Auto-channel selection Yes	Yes	
Spanning tree Yes	Yes	
Load balancing Yes	Yes	
•	Yes • IPv6 host support • IPv6 RADIUS, syslog, Network Time Protocol (NTP)	
Layer 2 802	2.1Q-based VLANs, 8 active VLANs plus 1 management VLAN	
Security		
WPA/WPA2 Yes	s, including enterprise authentication	
Access control Yes	s, management Access Control List (ACL) plus MAC ACL	
Secure management HTT	TPS	
SSID broadcast Yes	Yes	
Rogue access point detection Yes	s	
Mounting and Physical Security		
Mounting options Des	sktop	
Physical security lock Ken	ensington lock slot	
Quality of Service		
QoS Wi-f	-Fi Multimedia and Traffic Specification (WMM TSPEC), client QoS	

Specifications	Description	
Performance	Performance	
Wireless throughput	Up to 867-Mbps data rate (real-world throughput will vary)	
Recommended user support	Up to 64 connective users, 10 active users	
Configuration		
Web user interface	Built-in web user interface for easy browser-based configuration (HTTP, HTTPS)	
Management		
Management protocols	Web browser, Simple Network Management Protocol (SNMP) v3, Bonjour	
Remote management	Yes	
Event logging	Local, remote syslog, email alerts	
Network diagnostics	Logging and packet capture	
Web firmware upgrade	Firmware upgradable through web browser, imported or e	exported configuration file
Dynamic Host Configuration Protocol (DHCP)	DHCP client	
IPv6 host	Yes	
HTTP redirect	Yes	
Wireless		
Frequency	Dual bands (2.4 and 5 GHz)	
Radio technologies	802.11b: Direct-Sequence Spread-Spectrum (DSSS) 802.11a/g/n/ac: Orthogonal Frequency Division Multiplexing (OFDM)	
Modulation types	802.11b: BPSK, QPSK, CCK 802.11a/g/n/ac: BPSK, QPSK, 16-QAM, 64-QAM, 256-QAM	
WLAN	802.11ac/n 2x2 Multiple-Input Multiple-Output (MIMO) with 2 spatial streams at 5 GHz 2x2 MIMO with 2 spatial streams at 2.4 GHz 20-, 40-, and 80-Mhz channels for 802.11ac 20 and 40 MHz for 802.11n PHY data rate up to 867Mbps	
Data rates supported	802.11a/b/g: • 54, 48, 36, 24, 18, 12, 9, 6, 11, 5.5, 2, and 1 Mbps • 802.11n: 6.5 to 300 Mbps • 20-MHz bandwidth: MCS 0-15 for supported data rates • 40-MHz bandwidth: MCS 0-15 for supported data rates • 802.11ac: 6.5 to 867 Mbps • 20-MHz bandwidth: MCS 0-9 for supported data rates • 40-MHz bandwidth: MCS 0-9 for supported data rates • 80-MHz bandwidth: MCS 0-9 for supported data rates • 80-MHz bandwidth: MCS 0-9 for supported data rates	
Frequency band and operating channels	A/C Regulatory Domain • 2.412 to 2.462 GHz; 11 channels • 5.180 to 5.240 GHz; 4 channels • 5.745 to 5.825 GHz; 5 channels E/J Regulatory Domain: • 2.412 to 2.472 GHz; 13 channels • 5.180 to 5.240 GHz; 4 channels	 K Regulatory Domain: 2.412 to 2.472 GHz; 13 channels 5.180 to 5.240 GHz; 4 channels 5.745 to 5.805 GHz; 4 channels

Specifications	Description	
		5 GHz
Non-overlapping channels	● 802.11b/g • 20 MHz: 3 • 802.11n • 20 MHz: 3	• 802.11a • 20 MHz: 9 • 802.11n • 20 MHz: 9 • 40 MHz: 4 • 802.11ac • 20 MHz: 9 • 40 MHz: 4
Wireless isolation	Wireless isolation between clients	
External antennas	None	
Internal antennas	Internal Fixed Planar Inverted-F Antenna (PIFA)	
Antenna gain In dBi	Maximum antenna gain of 4.02 dBi on 2.4 GHz Maximum antenna gain of 5.63 dBi on 5 GHz	
Wireless Distribution System (WDS)	Yes	
Fast roaming	Yes	
Multiple SSIDs	8	
Wireless VLAN map	Yes	
WLAN security	Yes	
Wi-Fi Multimedia (WMM)	Yes, with unscheduled automatic power save	
Operating Modes		
Access point	Access Point mode, WDS Bridging, Workgroup Bridge m	ode
Environmental		
Power options	IEEE 802.3af Ethernet switch Cisco Power Injector: SB-PWR-INJ2-xx AC adapter included, 12V/1A POE peak power: 6.5W	
Compliance	Safety: UL 60950-1 CAN/CSA-C22.2 No. 60950-1 IEC 60950-1 EN 60950-1 Radio approvals: FCC Part 15.247, 15.407 RSS-210 (Canada) EN 300.328, EN 301.893 (Europe) AS/NZS 4268.2003 (Australia and New Zealand) EMI and susceptibility (Class B): FCC Part 15.107 and 15.109 ICES-003 (Canada) EN 301.489-1 and -17 (Europe)	
Operating temperature	0° to 40°C (32° to 104°F)	
Storage temperature	-20° to 70°C (-4° to 158°F)	
Operating humidity	10% to 85% noncondensing	
Storage humidity	5% to 90% noncondensing	
System memory	256 MB RAM 128 MB flash	

Specifications	Description	
Package Contents		
 WAP125 Wireless-AC/N Dual Band Desktop Access Point Power adapter 12V/1A Quick-start guide Ethernet network cable 		
Minimum Requirements		
 Switch/router with PoE support, PoE injector, or AC power adapter Web-based configuration: Web browser 		
Warranty		
Access point	Limited lifetime	

Table 2.RF performance

	Maximum Transmit Power (dBm) Per Chain	Receiver Sensitivity (dBm) Per Chain
2.4 GHz - 802.11b		
1 Mbps	18.0 +/- 1.5	-96.0
11 Mbps	18.0 +/- 1.5	-88.0
2.4 GHz - 802.11g		
6 Mbps	18.0 +/- 1.5	-92.0
54 Mbps	17.0 +/- 1.5	-75.0
2.4 GHz - 802.11n HT20		
MCS0/8	18.0 +/- 1.5	-92.0
MCS7/15	17.0 +/- 1.5	-73.0
2.4 GHz - 802.11n HT40		
MCS0/8	17.0 +/- 1.5	-90.0
MCS7/15	16.0 +/- 1.5	-71.0
5 GHz – 802.11a		
6 Mbps	17.0 +/- 1.5	-90.0
54 Mbps	15.0 +/- 1.5	-73.0
5 GHz – 802.11n HT20		
MCS0/8	17.0 +/- 1.5	-90.0
MCS7/15	14.0 +/- 1.5	-71.0
5 GHz – 802.11n HT40		
MCS0/8	17.0 +/- 1.5	-88.0
MCS7/15	14.0 +/- 1.5	-69.0
5 GHz - 802.11ac HT20		
MCS0	17.0 +/- 1.5	-90.0
MCS8	12.0 +/- 1.5	-67.0
5 GHz - 802.11ac HT40		
MCS0	17.0 +/- 1.5	-88.0
MCS9	12.0 +/- 1.5	-63.0
5 GHz - 802.11ac HT80		
MCS0	17.0 +/- 1.5	-85.0
MCS9	12.0 +/- 1.5	-60.0

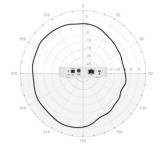
Note: This table shows the maximum capability of the hardware. The transmit power may be reduced to comply with local regulatory requirements.

Signal Coverage Patterns

Radiation Pattern for 2.4GHz Antennas



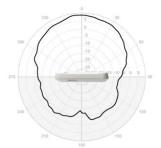





Radiation Pattern for 5GHz Antennas









Ordering information

Table 3 shows the product part numbers and descriptions to make ordering easier.

 Table 3.
 Ordering information

Part Number	Description
WAP125-A-K9-NA	Cisco WAP125 Wireless-AC/N Dual Band Desktop Access Point with PoE (United States, Canada, Colombia, Mexico)
WAP125-B-K9-BR	Cisco WAP125 Wireless-AC/N Dual Band Desktop Access Point with PoE (Brazil)
WAP125-A-K9-AR	Cisco WAP125 Wireless-AC/N Dual Band Desktop Access Point with PoE (Argentina)
WAP125-A-K9-AU	Cisco WAP125 Wireless-AC/N Dual Band Desktop Access Point with PoE (Australia, New Zealand)
WAP125-E-K9-EU	Cisco WAP125 Wireless-AC/N Dual Band Desktop Access Point with PoE (EU Regions, Philippines, Thailand, Vietnam, South Africa, Chile)
WAP125-E-K9-UK	Cisco WAP125 Wireless-AC/N Dual Band Desktop Access Point with PoE (United Kingdom, Saudi Arabia, UAE, Hong Kong, Singapore, Malaysia)
WAP125-E-K9-IN	Cisco WAP125 Wireless-AC/N Dual Band Desktop Access Point with PoE (India)
WAP125-C-K9-CN	Cisco WAP125 Wireless-AC/N Dual Band Desktop Access Point with PoE (China)
WAP125-K-K9-KR	Cisco WAP125 Wireless-AC/N Dual Band Desktop Access Point with PoE (Korea)
WAP125-J-K9-JP	Cisco WAP125 Wireless-AC/N Dual Band Desktop Access Point with PoE (Japan)

Cisco limited lifetime warranty for Cisco small business products

This Cisco Small Business product comes with a limited lifetime hardware warranty. Product warranty terms and other information applicable to Cisco products are available at https://www.cisco.com/go/warranty.

Cisco small business support service

This optional service offers affordable, 3-year peace-of-mind coverage. This subscription-based, device-level service helps you protect your investment and derive maximum value from Cisco Small Business products. Delivered by Cisco and backed by your trusted partner, this comprehensive service includes software updates, extended access to the Cisco Small Business Support Center, and expedited hardware replacement, should it be required.

Cisco capital

Financing to help you achieve your objectives

Cisco Capital® can help you acquire the technology you need to achieve your objectives and stay competitive. We can help you reduce CapEx. Accelerate your growth. Optimize your investment dollars and ROI. Cisco Capital financing gives you flexibility in acquiring hardware, software, services, and complementary third-party equipment. And there's just one predictable payment. Cisco Capital is available in more than 100 countries. Learn more.

For more information

For more information on Cisco Small Business products and solutions, visit https://www.cisco.com/go/wap100.



Americas Headquarters Cisco Systems, Inc. San Jose, CA Asia Pacific Headquarters Cisco Systems (USA) Pte. Ltd. Singapore **Europe Headquarters**Cisco Systems International BV Amsterdam,
The Netherlands

Cisco has more than 200 offices worldwide. Addresses, phone numbers, and fax numbers are listed on the Cisco Website at https://www.cisco.com/go/offices.

Cisco and the Cisco logo are trademarks or registered trademarks of Cisco and/or its affiliates in the U.S. and other countries. To view a list of Cisco trademarks, go to this URL: https://www.cisco.com/go/trademarks. Third-party trademarks mentioned are the property of their respective owners. The use of the word partner does not imply a partnership relationship between Cisco and any other company. (1110R)

Printed in USA C78-738881-01 02/18